



Data Sheet

UDP3000S Series Programmable Linear DC Power Supply



Main Features

- Maximum power up to 373W
- •Four channel independent output: CH1/CH2: 0~30V/5A,CH3: 0~6V/3A, CH4: 5V/2A
- Multiple protection: OCP/OVP/OTP
- Excellent load regulation and line regulation
- Ultra low output ripple and noise
- Support one key serial and parallel output function
- •The 4.3-inch TFT display can display three channels and multiple parameters at the same time
- •List / delayer function to control voltage and current output as required
- •External trigger function to realize industrial automation control
- Provide USB host, USB device, LAN, RS232, digital IO and other interfaces
- •With waveform display function, real-time and dynamic display of output voltage / current / power waveform
- •Intelligent speed control of fan can effectively reduce fan noise during operation
- Support 10 groups of file storage and transfer out, and support USB flash disk reading and writing
- High precision display of five-digit voltage / four-digit current, with resolutions of 10mV / 1mA and 1mV / 1mA
- •Keyboard lock function to prevent misoperation
- Support SCPI remote command control

Instruments.uni-trend.com

DC Power Supply Panel



①LCD display ②Function key ③Digital keyboard ④Rotary encoder
⑤Shift key ⑥Channel selection and output control ⑦Keyboard lock
⑧Preset key ⑨System settings ⑩Home key ⑪CH3 quick selection
⑫Operation menu ⑬Power switch ⑭CH4 output
⑮Output channel and indicator ⑯USB HOST ⑰LAN ⑱USB device
⑲Digital IO ⑳RS232 ㉒Fan ㉒Input source selection ㉓Protected GND
㉒AC socket

Product Introduction

UDP3000S series is a high-performance programmable linear DC power supply. It has a clear LCD user interface, excellent performance indicators, a variety of analysis functions and communication interfaces. It can meet the diversified test needs of users. It aims to provide cost-effective DC programmable power supply equipment for teaching, scientific research, industry and other fields.

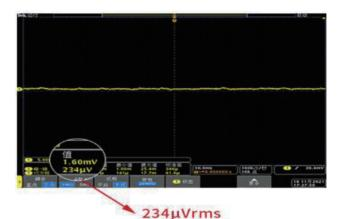
Human-computer interaction

UDP3000S series power supply has 4.3inch TFT LCD, which provides a human-computer interaction interface with rich functions and simple operation. The real-time information, setting value and limit value of three channels are displayed at the same time. The test interface is clear at a glance, saving the time of browsing and searching.



Excellent performance

UDP3000S series has excellent performance indicators. Provide cleaner and reliable DC power supply. It reduces unnecessary interference in use.



One key series parallel

All channels of this series of power supply are isolated from each other. One key series parallel connection of CH1 and CH2 can be realized through function keys. You do not need additional wiring. Just follow the interface diagram for wiring, which is fast and easy to operate. It provides you with a wider working range of power supply.



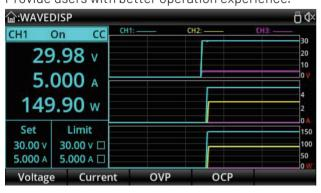
Remote control

This series of power supply provides a variety of remote connection interfaces of USB / LAN / RS232. It supports SCPI general protocol and is equipped with host computer software, which can set, view and carry out statistical work on PC.



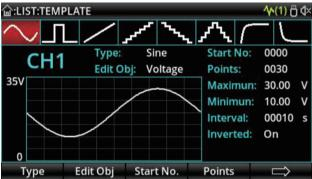
Waveform display

UDP3000S series power supply has waveform display function, which can intuitively display the change trend of voltage, current and power. Provide users with better operation experience.



List/delayer function

UDP3000S series provides list and delayer functions. The power output curve can be edited freely to meet the test requirements. The delayer can be applied to the on-off test to investigate the reliability of the tested equipment.



Protection function

UDP3000S series has OVP / OCP / OTP function to provide protection for power supply. It is equipped with current and voltage limit functions to provide guarantee for the tested equipment. It is equipped with monitor function, which can freely set protection conditions and give alarms.

逾:UTILITY:MONITO	2	<u>ላ</u> ኑ(1) 🛱 🗘
CH1	Monitor	
CONDITION:		
U 30.01 V O	or I > 04.000 A Or	P > 005.00 W
STOP MODE:		
Output Off		
Warning	✓ Kur	ining
Beeper	\square	
Condition Mod	e	Stop

External trigger

This series of power supply provides digital IO port, which can be edited as external trigger mode to realize remote control power supply. Set as output mode, it can provide trigger information and status flag for external instruments.

益:UTILITY:TRIGGER			<mark>ላ</mark> ኦ(1) 🛱 ላ×			
Trigger						
D0 IN	D1	IN	D2	IN	D3	IN
Ctrled Chann Trig Type: Sensitivity: Response:	Fall E Midd	-	gle	SER	PARA	
Data Line	ln/Out				En	able

Preset function

UDP3000S series power supply can save 10 groups of list and delayer files respectively. You can save 5 sets of common configurations through presets. It provides convenience for quick access to common settings.

⊒:PRESE	1	10				Ö
Preset	1 Prese	t2 Pres	et3	Preset4	Pres	et5
	Volt(V)	Curr(A)		OVP(V)	OCP(A)
CH1	12.00	1.000	1	3.00 🗆	2.001	
CH2	24.00	2.000	2	5.00 🗆	2.500	
CH3	5.00	1.000		5.00 🗆	1.000	
SER	36.00	5.000	3	6.00 🗆	5.000	
PARA	30.00	06.000	3	0.00 🗆	06.000	
Edit					Loa	ad

Technical Specification

Model		UDP3305S-E	UDP3305S		
Channel	Channel	4	4		
Output Rating		CH1&CH2: 0~32V	CH1&CH2: 0~32V		
	Voltage	CH3: 0~6V	CH3: 0~6V		
		CH4: 5V (USB Output)	CH4: 5V (USB Output)		
		CH1&CH2: 0~5A	CH1&CH2: 0~5A		
	Current	CH3: 0~3A	СН3: 0~3А		
		CH4: 2A (USB Output)	CH4: 2A (USBOutput)		
	Power	348W	348W		
	5 1.0	Line Regulation: ≤0.01%+2mV	Line Regulation: ≤0.01%+2mV		
	Regulation	Load Regulation: ≤0.01%+2mV	Load Regulation: ≤0.01%+2mV		
CV mode	Regulation	<350µVrms/2mVpp(5Hz~1MHz)	<350µVrms/2mVpp(5Hz~1MHz)		
	Reaction time	≤50µs(50% load variation, minimum load 0.5A)	≤50µs(50% load variation, minimum load 0.5A)		
	Command processing time	<100ms	<100ms		
	,	Line Regulation: ≤0.01%+250µA	Line Regulation: ≤0.01%+250µA		
CC mode	Regulation	Line Regulation: ≤0.01%+250µA	Load Regulation: ≤0.01%+250µA		
CC mode	Ripple current	≤2mArms	≤2mArms		
		Line Regulation: ≤0.01%+2mV	Line Regulation: ≤0.01%+2mV		
	parallel connection	Load Regulation: ≤0.01%+2mV	Load Regulation: ≤0.01%+2mV		
Tracking mode	series connection	Line Regulation: ≤0.01%+3mV Load Regulation: ≤300mV	Line Regulation: ≤0.01%+3mV Load Regulation: ≤300mV		
		≤0.5%+10mV (10~30V No load)	≤0.5%+10mV (10~30V No load)		
	Tracking error				
		≤0.5%+30mV (0~9.99V No load)	≤0.5%+30mV (0~9.99V No load)		
		Access load ≤ 300mA	Access load ≤ 300mA Voltage full scale, 5-digit display; 4.3inch LCD		
	Display	Voltage full scale, 4-digit display; 4.3inch LCD			
	Programmingresolution	Current full scale, 4-digit display; 4.3 inch LCD	Current full scale, 4-digit display; 4.3 inch LCD		
		Voltage: 10mV Current: 1mA	Voltage: 1mV Current: 1mA		
measure	Readback resolution	Voltage: 10mV Current: 1mA	Voltage: 1mV Current: 1mA		
	Programming accuracy (25±5℃)	Voltage: ± (0.3%+20mV)	Voltage: ± (0.03%+10mV)		
		Current: ± (0.2%+5mA)	Current: ± (0.2%+5mA)		
	Readback accuracy (25±5°C)	Voltage: ± (0.1%+20mV)	Voltage: ± (0.03%+10mV)		
		Current: ± (0.15%+5mA)	Current: ± (0.15%+5mA)		
Voltage	CH1	Rise: full load < 50ms; No load < 30ms	Rise: full load < 50ms; No load < 30ms		
programmed speed		Fall: full load < 45ms; No load < 400ms	Fall: fullload < 45ms; No load < 400ms		
(1% of the	CH2	Rise: full load < 50ms; No load < 30ms	Rise: full load < 50ms; No load < 30ms		
total variation range)		Fall: full load < 45ms; No load < 400ms	Fall: full load < 45ms; No load < 400ms		
	СНЗ	Rise: full load < 15ms; No load <13ms	Rise: full load < 15ms; No load <13ms		
		Fall: full load < 22ms; No load < 100ms	Fall: full load < 22ms; No load < 100ms		
Temperature coefficient	CH1	Voltage: 0.01%+5mV	Voltage: 0.01%+5mV		
		Current: 0.01%+2mA	Current: 0.01%+2mA		
per C	сн2	Voltage: 0.01%+5mV	Voltage: 0.01%+5mV		
(output percentage		Current: 0.01%+2mA	Current: 0.01%+2mA		
+ offset)		Voltage: 0.01%+2mV	Voltage: 0.01%+2mV		
		Current: 0.01%+2mA	Current: 0.01%+2mA		

Channel 4	Output voltage	5V ±0.25V	5V ±0.25V
(USB output)	Output current	2A	2A
	Voltage	AC 100 V/120 V/220 V/230 V±10%	AC 100V/120V/220V/230V±10%
	Frequency	50/60Hz	50/60Hz
Input	Power	MAX 600W	MAX 600W
	Fuse	AC220V : T4AL250V	AC220V: T4AL250V
		AC110V: T8AL250V	AC110V : T8AL250V
Environment	Operatingtemperature	0°C~40°C	0 °C~40 °C
	Operatinghumidity	20%~80% (non-condensing)	20%~80% (non-condensing)
	Storagetemperature	-10°C~60°C	-10°C~60°C
	Altitude	≤2000 m	≤2000 m
	Pollution degree	2	2
Size and weight	Size	355mm*240mm*168mm	355mm*240mm*168mm
Size and Weight	Weight	10.2kG	10.2kG



*The UDP3000S series have been certified by CE, cETLus.

Aaccessories				
Standard accessories	Power cord that meets the standards of the country of destination			
	USB data cable			
Optional accessories	Alligator clip test line			

Warranty

Three-years warranty, excluding probes and accessories.

Please visit https://instruments.uni-trend.com/list_190/65.html to learn more information.

To protect your investment, please purchase from UNI-T official authorized global distriburots.

Find a Distributor

Find an authorized distributor here: https://instruments.uni-trend.com/Network

Contact UNI-T

E-mail: info@uni-trend.com

Test & Measurement Instruments Website: instruments.uni-trend.com UNI-T Corporate Website: www.uni-trend.com

UNI-T group maintains a wide products category includes Digital Test & Measurement instruments, Field Testing Meter, Infrared thermal imaging products. As early as 2008, we continue to introduce self-developed Digital Test and Measurement instruments to the market and have made remarkable achievements. At present, we have formed a variety of product lines of Oscilloscope, AWG, Spectrum Analyzer, Bench Multi-meter, Power Supply, DC Load, Power Meter, LCR Meter, Micro Ohm Meter and Data logger. We have separated instruments sub-sites, instruments.uni-trend.com, on the basis of the original website www.uni-trend.com, in order to be more targeted to provide customers with better service and value.

> UNITMKT-TMI-SCAL-2205-029 Instrument.uni-trend.com

